## INCLUDED FEATURES

### Blades (5) Included

- 0° Pitch
- 15" Sweep
- Non-reversible
- Polycarbonate

Downrods 4.50" Downrod with 1" (O.D.)

**Downlight** Replaceable, Integrated (1) 17W Dimmable Lamp

**Downlight Glass** Etched Cased Opal Glass

Optional Downlight N/A

Uplight N/A

Uplight Glass N/A

Low Ceiling Adaptable No

**Control** Cooltouch™ Control System – Full Function

### FAN FEATURES

Mounting Slope - Pitch 22° or 4/12

Lead Wire 78"

cETL Listed Indoor

Hanging Weight 15.9 lbs.

**Body Material Steel** 

Warranty Limited Lifetime

# MOTOR FEATURES

Motor Size/Type 153mm X 15mm, AC

Amps 0.25 on High

RPM 318 on High

Energy Star® No

## INCLUDED CONTROLS



# COOLTOUCH™ CONTROL SYSTEM FULL FUNCTION

- 3 Forward Speeds & Motor Off
- Manual Reverse
- Lights On/Off with Full-Range Dimming

## OPTIONAL CONTROLS



WALL TRANSMITTER -FULL FUNCTION 370038 (Shown)

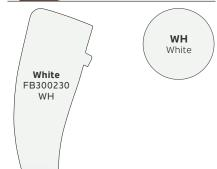
## **BLADE SPECS**

Blade Finish & Part Number (Side 1) (Reversible)

Fan Finish



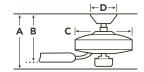




## HANGING MEASUREMENTS

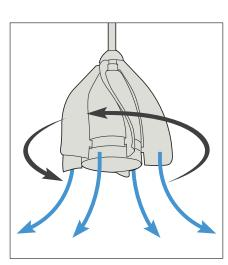
## WITH 4.50" DOWNROD

Fixture Drop	Blade Drop	Housing	Ceiling Canopy
(from ceiling)	(from ceiling)	(width)	(width)
<b>A:</b> 20.00"	<b>B:</b> 19.25"	<b>C:</b> 10.50"	<b>D:</b> 6.25"



AIR PERFORMANCE				
AIRFLOW Cubic Ft. Per Minute on High	POWER USAGE Watts on High (Excludes Lights)	AIRFLOW EFFICIENCY Cubic Ft. Per Minute Per Watt		
359	32	11		





Terna<sup>™</sup>'s contoured blade design produces a unique outward airflow pattern to cool a wider area.